FOSS

ProFoss™ for in-line process analysis of WPC MPC



ProFoss™ ultra filtration process analysis system is based on NIR high resolution diode array technology, providing non destructive analysis, directly in the process line without bypass. The analyser is housed in a robust cabinet installed after the final ultra filtration in order to validate and adjust final Protein-Total Solids ratio. Results can be fed into your production/SCADA system and/or be presented on a screen in the production area for rapid adjustments of your process. Precise instrument matching enhances method development, minimises implementation efforts and ensures calibration model transferability between analysers.

Sample	Parameters
WPC & MPC after the filtration stage	Total Solids, Protein & Protein-Total Solids ratio



Streamline your production with High Resolution in-line analysis

Achieve complete control of your WPC & MPC production with ProFoss™ in-line sensor, using high resolution diode array technology. Installed in-line, the ProFoss™ gives a continuous flow of "real time" results of the WPC & MPC quality out of the ultra filtration unit. Based on the results the operator or the automatic process regulation system can immediately react to changes in the process. The ProFoss helps you to reduce production variation, produce closer to specifications and streamline your manufacturing process.

Improve your business with accurate control

Profit opportunities are waiting to be found in your ultra filtration process. In WPC & MPC production the primary profit driver is to optimize the Protein-Total Solids level to increase yield and thereby revenue. At the same time, improved product consistency can provide new pricing options.

Users of such solutions report a rapid return on investment with a typical payback time of less than twelve months. Advantages of ultra filtration process control include improved yield and profit based on:

- Optimised Protein-Total Solids ratio content
- Consistent product quality
- Higher value products for your customers
- Reduced rework

Anyone can use it

With its user-friendly and low maintenance features, ProFossTM gives your production staff the perfect tool to maintain process control for increased yield and improved consistency. Near infrared, high resolution technology ensures a high level of accuracy that you can rely on day in day out.

Anyone in the plant can contribute to process control. Easy-to-use calibration software options such as ISlcalTM allow non-experts to develop or expand existing calibration with

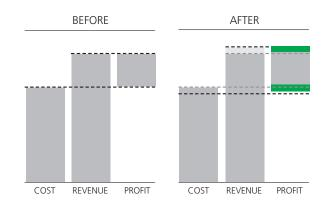
automatic sample synchronization. Once calibrations have been made, there is no need for further adjustments.

Quick and simple to implement

The High Resolution technology behind the accuracy of the ProFoss system also has benefits when implementing the system. Because measurements can be relied on to be the same across individual instruments and are highly stable over time, you can reduce the time and money spent on installation of individual analysers. The standardisation and stability of the solution, as well as the intelligent FOSS calibration tool ISIcal™, makes it fast and easy for non-experts to develop or expand calibrations and transfer them across units.

Profit improvement

Moving closer to target by a decrease in Protein/Total Solids ratio of 0.5%, gives 44,000 per year for a plant with an annual production of 6,000 tons.



Stretch your profit zone: Production costs can be decreased and the higher product consistency will increase your competitiveness.

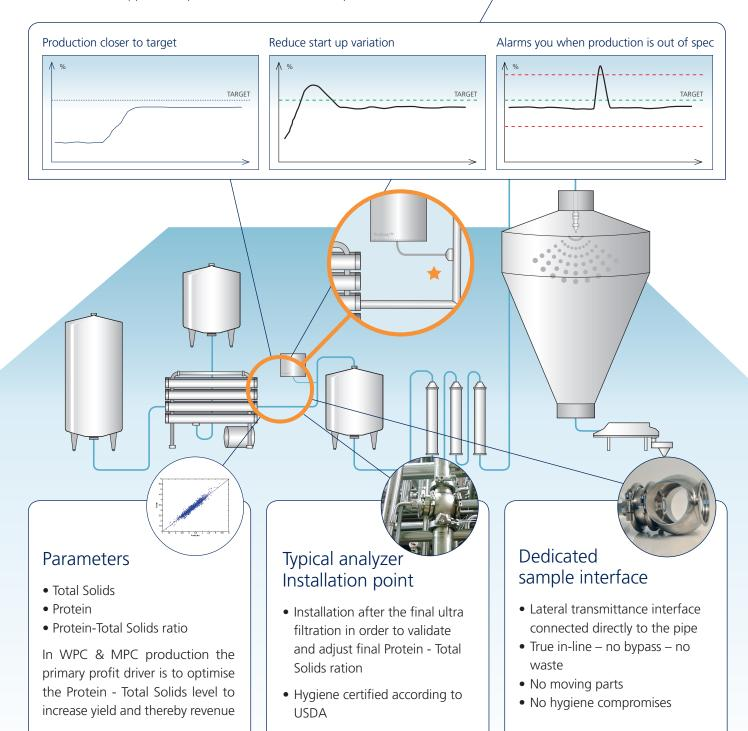
How to improve your whey production

ProFoss[™] – the optimal solution for ultra filtration process analysis

- Robust, process solution withstands water and vibration and complies with hygiene regulations
- Reliable and low maintenance keeps on running for maximum uptime
- Results can be fed into your production/SCADA system and/or be presented on a screen in the production area for rapid adjustments of your process
- Full technical support and preventative maintenance options

Process analysis advantages

- Production close to target specifications
- Increased yield
- Less rework and start up variation
- Optimized mass-balance





ProFoss™ – High Resolution NIR technology

ProFoss™ is unique in employing a near infrared-based analysis technology known as High Resolution diode array analysis. The High Resolution technology ensures accuracy and reliability with measurements based on a high density of data points.

Accurate and continuous results

Measurement accuracy is in line with traditional laboratory analysis. However, results are presented continuously rather than a few times per day giving the opportunity for immediate adjustments to production. This together with the dedicated WPC & MPC sample interface ensures you a total solution optimal for your process.

ProFoss™ streamlines your manufacturing process with:

- High resolution diode array technology for accurate and continuous analysis
- Built-in instrument standardisation for quick and simple implementation
- Dedicated sample interfaces providing accuracy and rapid implementation
- Instant measurement of complete wavelength range for direct measurement of fast moving samples
- Quantitative and qualitative data for better in-line process
- Consistent and uninterrupted analytical accuracy with Dual lamp backup technology
- Integrated intelligent FOSS calibration tool, ISIcal™ enables anyone to develop calibrations


 Interface for integration to local control systems enables automatic regulation (OPC, 4-20mA, Profibus etc communication).

Robust and low maintenance operation

The ProFoss system keeps on running to ensure high uptime and minimal impact on daily production. Once calibrated, there is no need for constant adjustments caused by drift or other weaknesses. The high stability of the High Resolution technology ensures the same accuracy day in and day out without hidden operational costs.

Intelligent calibration tool - ISIcal™

Calibration is done either through WinISITM or by using the intelligent calibration tool, ISIcalTM. ISIcal requires a minimum of user experience. Each time a reference sample is collected from the process, a button is pressed on the analyzer to synchronize the scan with the collected sample. Reference data is added and a calibration is automatically developed (or an existing calibration expanded with the new data). The ISIcal tool automatically optimizes the calibration algorithms by selecting the most reliable model for future use.





High Resolution near infrared technology gives you a clearer picture of your process. A high number of pixels (diode sensors) in the spectrum secures a more detailed (accurate) and uniform (repeatable) analysis result.

High Resolution also enables manufacturing of "identical" (standardized) analyzers which stay the same over time (no drift).

Dedicated interfaces based on transmittance technology

The ProFoss™ analyser for WPC & MPC is available with dedicated interfaces based on transmittance technology. Measurements are done directly on the moving sample in the process system. A high-intensity dual-lamp light source illuminates the sample directly or through an optical fibre. The light interacts with the sample and the transmitted light is measured by the diode array sensor. The backup lamp in the dual lamp system secures uptime and analytical precision is unchanged even after switching to a new lamp.

The complete wavelength range is measured instantaneously enabling measurements to be accurately carried out even on fast moving samples. Calibrations are transferable between units ensuring easy expansion to other measurement points. Interface for integration to local control systems enables automatic regulation (OPC, 4-20mA, Profibus etc communication).

A standardised High Resolution analyser

A standardised analyser with transferable calibrations significantly reduces the implementation and maintenance costs. Transferability is the solid foundation required for rapid implementation of an analyser into a complex process environment. Furthermore, once a calibration has been developed, it can be reused on other analysers. The key to achieving this is the resolution of the analysers wavelength scale. The FOSS High Resolution technology has one sensor for each nm measured, securing 100% stability of the wavelength scale. In contrast, with lower wavelength resolution, shifts of up to 7 – 8 nm in the wavelength scale can occur, which will require major updates of existing calibrations for each new analyser installed.





RINA takes your NIR support to the next level

RINA is a software suite for networking of the following ISIscanTM based instruments such as InfraXact, XDS, NIRSystem II (Feed and Forage Analysers), ProFoss and Foodscan. The software allows you to centralize or outsource your NIR support, which will lead to considerable cost savings and performance improvements. Technically it consists of three parts, a server, a network manager with access to internet and one or several clients (NIR instruments).

Investing in a process analysis solution

With any process analysis solution you are effectively putting your production in the hands of technology. FOSS is the right partner to provide a reliable solution that will run day in, day out and year after year.

ProFoss™ is simple to install directly in the production line and comes with a total service solution to help protect your investment. FossCare™ support plans offer the option of preventative maintenance for maximum uptime and minimized repair costs.

FOSS solutions offer:

- Proven technology for precision and trouble-free operations
- User-friendly interfaces allowing anyone in the plant to contribute to process control
- Service programs offering a range of options to suit your business.
- Get your service in a timely manner by fully trained local staff onsite and/or remotely through internet

FOSS support plans

FossCare™ is a partnership, where FOSS helps customers with preventive maintenance, remote instrument monitoring, consultancy, training programs and downtime support. FOSS technicians work directly with the customer to solve any problem that they encounter, leading to maximum uptime and increased yield.

By participating in a Preventive Maintenance program, focus is moved from "fix it when it breaks" to a predictable and proactive approach, reducing the cost of unplanned downtime and emergency repairs and increasing the equipment reliability and availability of the solution.

Remote Monitoring and diagnostics

RINA is a remote instrument monitoring and diagnostics software that makes it easy for an internal or external expert to precisely configure, monitor and diagnose FOSS instruments from a remote location. Calibration updates and bias corrections are easily handled through the network and the system can be monitored on a daily basis, allowing you to focus on optimizing your production.

FOSS Total Service Solutions

- FOSS is committed to providing complete and fully integrated solutions to our customers
- Our relationship with you is a continuous partnership, not a time-limited occurrence
- FossCare[™] Total Service Solutions are available at multiple levels according to your needs



Secure your investment with a FossCare[™] Support Agreement

Let FOSS take care of you for a maximum return on your analytical investment. Get a four year warranty as part of the new FossCare Premium Preventive Maintenance Agreement or two years as part of any other FossCare agreement. In addition to the peace of mind afforded by the warranty period, the continual preventive maintenance pays off by keeping your analytical instruments working perfectly every day, year after year.

Why preventive maintenance?

As with any analytical solution, it is essential that your FOSS instrument receives regular maintenance to ensure optimal performance and extended lifetime. Avoiding expensive downtime is a matter of following factory standards and preventively replacing parts before they wear out. In turn, this helps ensure reliable and consistent results at the highest level.

Preventive and predictive maintenance combined with global support from 300 dedicated service, application, software and calibration specialists keeps your instrument running perfectly all year round.



Benefits of a FossCare™ Support Agreement:

- Extended Warranty (two or four years depending on the chosen agreement)
- Regular maintenance; the instrument is diagnosed, cleaned, adjusted, tested, fine tuned and recalibrated
- Minimal downtime from replacing components before they are worn out
- Consistent, accurate and reliable results you can always trust
- Preventative maintenance visits when it suits you (your business)
- 24/7 phone support no need to worry about closing hours or PO
- Low, fixed service budget prevents unexpected expenses
- Discounts on additional services, spares, training, reagents, consumables and software upgrades

Contact your local Foss office for more information.

Technical Specifications

ProFoss Transmittance	
Analysis time:	5 ms – 60 sec / integration time; Average time per result 3 – 15 seconds
Measurement mode:	Transmittance (Lateral transmittance, transmittance probe pair)
Wavelength range:	850 – 1050 nm
Detector:	Si Diode array
Spectral dispersion:	1.0 nm / pixel

General:	
Light source lifetime:	Dual lamp system = 17500 h
Software package:	ISIscan™ for instrument control; ISIcal™ for calibration development
Wavelength accuracy:	0.5 nm
Wavelength precision:	< 0.02 nm
Wavelength stability:	< 0.01 nm/°C
Noise:	< 60 micro AU
Random Vibrations:	0.4 grms at 10 – 150 Hz according to IEC 60068-2-64 0.4 grms at 10 – 1250 Hz according to FOSS internal standard (more information available on request)
Temperature:	-5 – 40°C (23 – 104°F). With purge -5 – 65°C (23 – 149°F)
Installation in ATEX zone:	0 – 40°C (32 – 104°F). With purge 0 – 65°C (32 – 149°F)
Purge air:	Flow rate minimum 5 l/min, > 99.9% water free, > 99.9% free of oil and fine particles down to 0.3µm
Ambient humidity:	10 – 90 % relative
Dimensions:	(w \times h \times d): 42 \times 42 \times 13.5 cm (16.5 \times 16.5 \times 5.3 inches) + brackets to hold the unit
Weight:	25 kg / 55 lbs
Cabinet:	1.5 mm (lid 2.5mm) Stainless Steel EN 1.4301 (SS2333)
Protection:	IP69K 1) according to IEC 60529 and DIN 40050 part 9, NT ELEC 023
Communication:	Ethernet, OPC "4 - 20 mA, Profibus, RINA
Power supply:	Recommended isolated or conditioned line power 100 – 240 VAC, 50 – 60 Hz, 2.0 A, 150W

¹⁾ IP6x is the highest protection for dust entering the unit. IPx9K means protected against the effect of high-pressure water and/or steam cleaning at high temperature.

Dedicated sample interfaces

Window reflection:

In-line analysis of paste, granulates, powdered products etc in pipes or transport systems without bypass can be performed. The products pass over the interface window. The window reflection interface can easily be installed into the production line using standard GEA Tuchenhagen flowcells or welding an interface flange into the wall of the pipe/transport system.

Temperature: 150°C (302°F)

Pressure: Vacuum > 1 torr, Pressure < 3000 PSI

Lens: Sapphire; Diameter 45 mm, thickness 12 mm, w. food

grade EPDM O-ring seal

Hygiene: USDA, Dairy

Pipe flowcells: Fits directly into GEA Tuchenhagen Varinline Access units (DN40 to DN150 with 68 mm opening)

Transport system: Stainless steel welding flange





Direct light:

In-line analysis of products where direct contact with the product is not a technically feasible solution i.e. product transported on a conveyer belt.

Lens: Sapphire; Diameter 45 mm, thickness 12 mm, w. food grade

EPDM O-ring seal

Hygiene: USDA, Dairy

Distance: 100 – 250 mm to sample surface

Scanning area: $20 - 85 \text{ mm } \emptyset$



Powder probe:

In line analysis of fine powder like dairy powders etc. The powder probe interface can easily be installed into a hopper or pipe with free falling product. The probe has no moving parts. The probe is automatically cleaned with compressed air before each analysis.

Material: Teflon (PCTFE)

Diameter: 1" Length: 7"

Fiber: Steel armoured fiber bundle (1, 3, 5 or 10 meters)

Air: Clean compressed air 43 – 72 PSI

Temperature: Max 120°C

Installation: 1" Swagelok crimp fitting

Hygiene: USDA, Dairy

Cleaning: Wash in water, hot or cold depending on product





Lateral transmittance:

In line analysis of slurries and viscous products such as WPC, Cream Cheese, Mozarella etc. The Lateral transmittance probe does not restrict the flow rate of the product and can easily be installed in the production line using a standard GEA Tuchenhagen flow-cell for installation in a pipe or by welding an interface flange into the wall of a tank.

Materials: Stainless steel

Lens: Sapphire, 5 mm thick, with food grade EPDM O-ring seal

Temperature: Max 150°C (302°F)
Pressure: 10bar, 145 PSI
Hygiene: USDA, Dairy

Optical fiber: Steel armoured fiber bindle (1, 3, 5 or 10 meters)

Pipe flowcells: Fits directly into GEA Tuchenhagen Varinline Access units

(DN40 to DN150, 1 1/2" to 6" with 68 mm opening or DN 25, 1" with 50 mm opening)

Tank: Stainless steel welding flange.



Standards and approvals

ProFoss™ is CE labeled and complies with the following directives:

- EMC Directive (2004/108/EC)
- Low Voltage Directive (LVD) (2006/95/EC)
- RoHS Directive (2002/95/EC)
- Packaging and packing and waste Directive (94/62/EC)
- WEEE Directive (2002/96/EC)
- EN 60079-0:2009 Explosive atmospheres Part 0: Equipment General requirements
- EN 60079-31:2009 Explosive atmospheres Part 31: Equipment dust ignition protection by enclosure 't'
- REACH Directive (1907/2006/EC)
- Developed and produced according to FOSS ISO approval ISO 9001

FOSS

FOSS Foss Allé 1 DK-3400 Hilleroed Denmark

Tel.: +45 7010 3370 Fax: +45 7010 3371

info@foss.dk www.foss.dk